REDGUM brand

CRYSTAL 2 TRANSIT WHEELCHAIR

RG16BT: 410mm / 16″ Seat RG18BT: 460mm / 18″ Seat RG20BT: 510mm / 20″ Seat

Edition 1

USER MANUAL

Please read and keep these instructions

ASK FOR THE BRAND

REDGUM brand

REDGUM Brand owns the copyright to the **CRYSTAL 2 Transit Wheelchair** user manual. Any information contained in this user manual shall not be photocopied, reproduced or translated into any other languages without the prior written consent of REDGUM Brand.

REDGUM Brand strives to provide the highest quality products possible. Products are subject to change without notice.

© Copyright REDGUM Brand



REDGUM Brand is part of FOR-DE Group Pty Ltd



CONTENTS

- 1. INTRODUCTION INTENDED USE
- 2. PRODUCT OVERVIEW FEATURES / SPECIFICATIONS
- 3. SET UP UNPACK and INSPECT SUPPLIED PARTS
- 4. SET UP WHEELCHAIR UNFOLDING / FOLDING
- 5. SET UP BACKREST UNFOLDING / FOLDING
- 6. SET UP FIT SWING AWAY FOOTRESTS
- 7. OPERATION HAND BRAKES
- 8. OPERATION SWING AWAY FOOTPLATES
- 9. CRYSTAL WHEELCHAIR ACCESSORIES
- 10. USAGE GUIDELINES DO's + DON'Ts
- 11. **PRODUCT CARE** INSPECTIONS / CLEANING
- 12. WARRANTY



ASK FOR THE BRAND

INTRODUCTION

Thank you for purchasing this quality **REDGUM Brand** product.

If you have any issues or questions about the **CRYSTAL 2 Transit Wheelchair** please contact your supplier or REDGUM Brand direct:

T: +61 8 9248 4180 E: sales@for-de.com.au A: 1 Business Way, Malaga Western Australia 6090

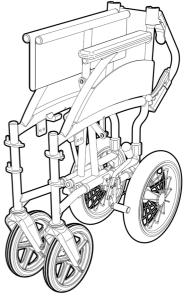
INTENDED USE

This product has limitations and should be used in accordance to these guidelines. Failure to follow these guidelines may result in damage to the product and injury to the user. It is the responsibility of the user to ensure the suitability of this product for its intended use. The user should consult their appropriate healthcare professional if unsure of the correct product usage for their unique circumstances.

Only use your **CRYSTAL 2 Transit Wheelchair** for its intended purpose which is as a short term usage mobile chair for a single user that is operated by an attendant / carer. Refer to usage guideline page for information on how to use the wheelchair in a safe manner.

IMPORTANT NOTE

This equipment MUST be assembled for use and operated by a competent person.





PRODUCT OVERVIEW

FEATURES

- Lightweight Aluminium frame
- Compact folding frame for storage and transit
- Fold down backrest
- Height adjustable swing away legrests
- Fold up footplates with heel straps
- Attendant and occupant hand / park brakes
- Padded armrests
- Storage pocket on backrest

ACCESSORIES

- Elevating Legrests (RG18B6)
- Stump Support (**RG18B7**)

SPECIFICATIONS (All dimensions shown are nominal)

Overall: (including swing away legrests) RG16BT (410mm / 16" Seat): **560mm** (W) × **1000mm** (L) × **930mm** (H) RG18BT (460mm / 18" Seat): **610mm** (W) × **1000mm** (L) × **930mm** (H) RG20BT (510mm / 20" Seat): **660mm** (W) × **1000mm** (L) × **930mm** (H)

Folded Overall: (legrests removed)

RG16BT (410mm / 16" Seat): **245mm** (W) x **700mm** (L) x **740mm** (H) RG18BT (460mm / 18" Seat): **245mm** (W) x **700mm** (L) x **740mm** (H) RG20BT (510mm / 20" Seat): **245mm** (W) x **700mm** (L) x **800mm** (H)

Seat: (W - between armrests) RGI6BT (410mm / 16" Seat): **410mm** (W) x **420mm** (D) x **520mm** (H) RGI8BT (460mm / 18" Seat): **460mm** (W) x **420mm** (D) x **520mm** (H) RG20BT (510mm / 20" Seat): **510mm** (W) x **420mm** (D) x **520mm** (H)

Armrests: 300mm (L) x 50mm (W) x 220mm (H - from seat)

Backrest: (H - from seat)

RGI6BT (410mm / 16" Seat): **420mm** (W) x **390mm** (H) RGI8BT (460mm / 18" Seat): **470mm** (W) x **390mm** (H) RG20BT (510mm / 20" Seat): **520mm** (W) x **390mm** (H)

Footrests: 180mm (W) × 155mm (D) × 370 - 480mm (H - from seat)

Flat Free Wheels: Front: Ø200mm (8") swivel castors Rear: Ø300mm (12")

Wheelchair Weight (legrests removed): RGI6BT (410mm / 16" Seat): **10.2kg** RG18BT (460mm / 18" Seat): **10.5kg** RG20BT (510mm / 20" Seat): **10.8kg**

Legrest Weight: 0.6kg (each)

Please contact **REDGUM Brand** if you would like any further information on the **CRYSTAL 2 Transit Wheelchair.**

Maximum User Weight: 127kg (evenly distributed)





SET UP- UNPACK and INSPECT SUPPLIED PARTS


Ensure you have been supplied with the following parts:

We recommend that you visually inspect the following aspects of the wheelchair prior to use:

- Framework
- Upholstery
- Wheels
- Brakes + cables

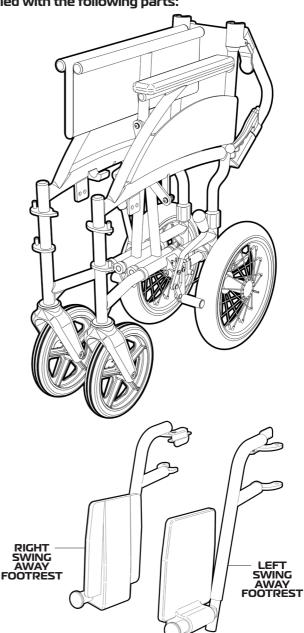
IMPORTANT NOTE: If you see any damage or suspect a fault, DO NOT USE THE PRODUCT and contact

your supplier for support.



ASK FOR THE BRAND

3.



SET UP- WHEELCHAIR UNFOLDING / FOLDING

The **CRYSTAL 2 Transit Wheelchair** requires unfolding prior to use.

Please follow these steps:

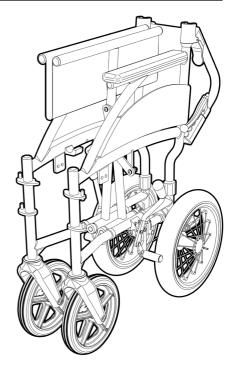
- Pull OUT on both of the armrests at the same time to open out the wheelchair.
- 2. Push down on the outside edges of seat to ensure wheelchair has been fully unfolded.

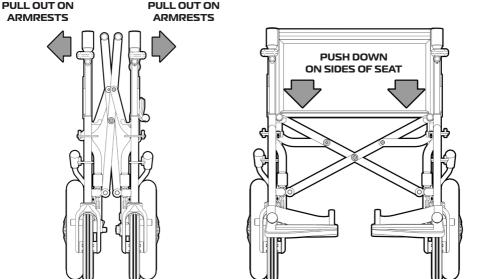
Important note:

DO NOT place fingers underneath seat when unfolding wheelchair!

To fold wheelchair:

- Pull **UP** on the middle of the seat. (Ensure footplates are up prior to folding)





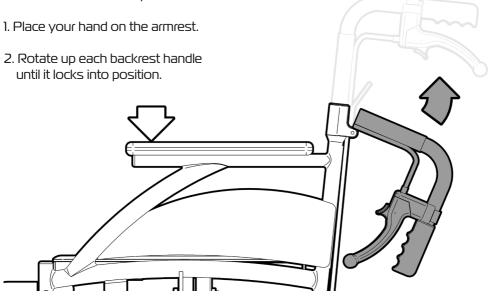
ASK FOR THE BRAND

redgumbrandmobility.com.au

4.

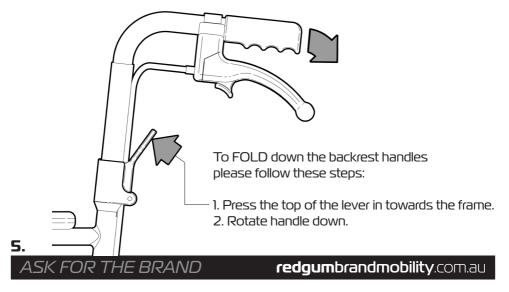
SET UP- BACKREST UNFOLDING / FOLDING

The **CRYSTAL 2 Transit Wheelchair** comes with the backrest folded down and requires unfolding prior to use. Please follow these steps:



Important note:

Check to ensure both backrest handles have locked into position prior to use. (Loud `CLICK' should be heard when they have fully located in place)



SET UP- FIT SWING AWAY FOOTRESTS

00


The CRYSTAL 2 Transit Wheelchair

comes with removable adjustable height swing up footrests. Please follow these steps to locate the swing away footrests onto the wheelchair:

- 1. Position the swing away at 90° to the wheelchair as shown.
- 2. Line up the holes on the end of brackets with pins on wheelchair frame.
- Gently lower swing away onto brackets.
- 4. Rotate swing away in towards wheelchair until it locks into position.
- 5. Rotate footplate down if required.
- 6. Repeat process to locate other swing away onto wheelchair.







Refer to page 8 for more info on swing away operation.



redgumbrandmobility.com.au

6.

OPERATION - HAND BRAKES

The CRYSTAL 2 Transit Wheelchair

comes with attendant operated hand brakes located on the push handles.

To **ENGAGE** brake:

Pull up on lever. Brake will disengage when lever when released.

To ENGAGE PARK brake:

Pull up on lever and then push small lever forward. Brake will remain engaged when lever is released.

To **DIS-ENGAGE** PARK brake: Pull up on brake lever. Park brake will disengage automatically.

The CRYSTAL 2 Transit Wheelchair

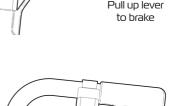
also comes with occupant operated hand brakes located on each side of wheelchair in front of rear wheels.

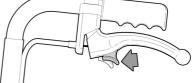
To **ENGAGE PARK** brake:

Push lever forward. Brake will remain engaged when lever is released.

To **DIS-ENGAGE** PARK brake:

Pull lever back. Park brake will disengage when lever when released.






Pull up lever and push forward small lever to engage park brake

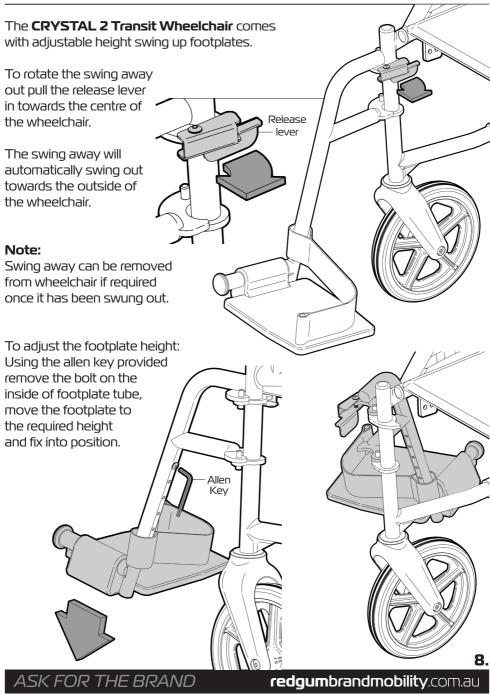
Note:

It is recommended that the park brake is engaged when wheelchair is in use and is stationary.



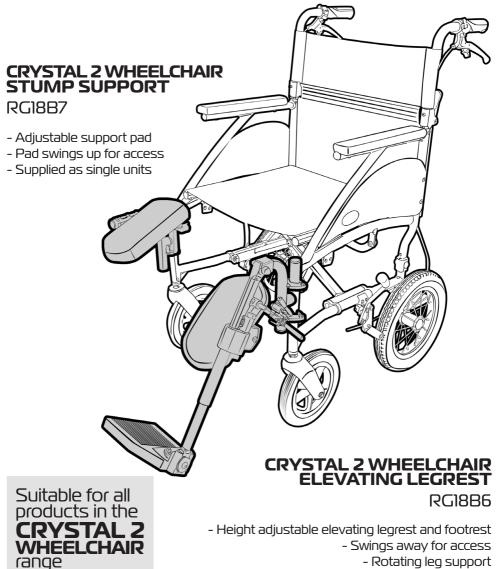


OPERATION - SWING AWAY FOOTPLATES



CRYSTAL WHEELCHAIR ACCESSORIES

REDGUM Brand offers a range of CRYSTAL WHEELCHAIR accessories to accompany the wheelchair:



- Supplied in pairs

redgumbrandmobility.com.au

9.

ASK FOR THE BRAND

USAGE GUIDELINES - DO'S + DON'TS

Please follow these guidelines to get the optimal benefit from the **CRYSTAL 2 Transit Wheelchair.** Failure to follow these guidelines may result in damage to the wheelchair and put the user at risk.

The **CRYSTAL 2 Transit Wheelchair** is designed to take 127kg Maximum Load (evenly distributed). Do not overload the wheelchair!

The footplates are not designed to be load bearing. Do not stand on the footplates when getting on or off the wheelchair.

Always engage the park brakes when user is getting on or off the wheelchair.

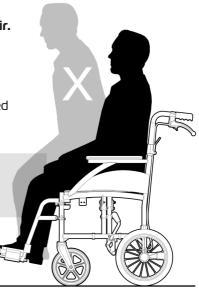
Go up or down inclines directly. Do not try to cross on an angle as this will cause instability and wheelchair may tip over.

IMPORTANT NOTE

The CRYSTAL 2 Transit Wheelchair is

NOT APPROVED to transport the user whilst in a vehicle. The user must stow the wheelchair and transfer to a seat with approved restraints.

Tip up bars have been incorporated to assist when maneuvering the wheelchair over a step. The attendant can raise the front wheel of the ground by simultaneously pushing down on the push handles and pushing down on the tip up bar with their foot.



Tipper bars

10.



PRODUCT CARE - INSPECTIONS / CLEANING

INSPECTIONS

We suggest that the **CRYSTAL 2 Transit Wheelchair** is visually checked periodically for signs of damage or wear prior to use. Overall check that no components are loose or worn.



Withdraw the wheelchair immediately if you suspect damage or any other fault. If in any doubt, please do not issue or use, but immediately contact your supplier for service support.

IMPORTANT NOTE

Do not fit any parts or accessories to the **CRYSTAL 2 Transit Wheelchair** that are manufactured by another company. To do so will void your warranty and may seriously compromise your safety.

CLEANING



ASK FOR THE BRAND redgumb

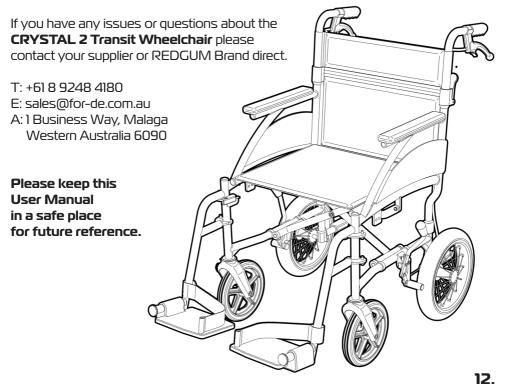
WARRANTY

REDGUM Brand:


RG16BT - CRYSTAL 2 Transit Wheelchair (410mm / 16" Seat) **RG18BT - CRYSTAL 2 Transit Wheelchair** (460mm / 18" Seat) **RG20BT - CRYSTAL 2 Transit Wheelchair** (510mm / 20" Seat) is covered by a **12 Month Warranty** from the date of purchase.

If the product has any manufacturing faults during this period contact the place of purchase for assessment. Failures as a result of **ACCIDENTAL MISUSE**, **MODIFICATION OR WEAR AND TEAR ARE NOT COVERED BY THIS WARRANTY.**

Our goods come with guarantees that cannot be excluded under the Australian Consumer Law. You are entitled to a replacement part for a major failure and for compensation for any other reasonably foreseeable loss or damage. You are entitled to have the goods repaired or replaced if the goods fail to be of acceptable quality and failure does not amount to major failure.



ASK FOR THE BRAND



REDGUM brand



ASK FOR THE BRAND